

Floor Standing Data Cabinets

Specification Sheet

42U 800mm (w) X 600mm (d)
PC: CAB428X6







The tempered lockable glass door.



Lockable Rear Door.



Optional Fan tray(2 fans for 600mm,4 fans for 800mm or 1000mm deep rack) allow air flow in the cabinet.



Lockable and removable side panels.



Base cable entry



Front and rear sets of vertical rails adjust in quarter inch increments. Simply unscrew the rails, adjust them to the required depth and refasten.

Part code: CAB428X6 Colour: Black RAL9005 Static Loading Capacity: 800kg Useable Depth: 550mm Ret Weight:113kg Gross Weight:116kg

Security: Lockable Doors and side Panels.
Optional combination lock available

Doors: 180 Degree opening angle, toughened glass as standard, optional mesh door available.

Ventilation: Standard roof mount fans can be fitted as well as thermostatically controlled.

Cable entry: 1 x removable blank panel on the roof, 7 x removable blank panels on the base. As standard the cabinets are supplied with blank panels however these can be changed into a brush strip panel as an optional extra.

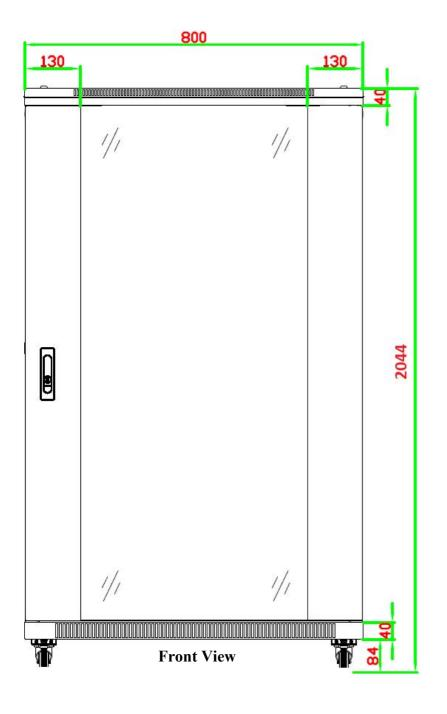
Uprights: Front and rear mounting rails are fully adjustable, M6 cagenuts are required to mount equipment to the uprights, threaded uprights are also available. All uprights are numbered.

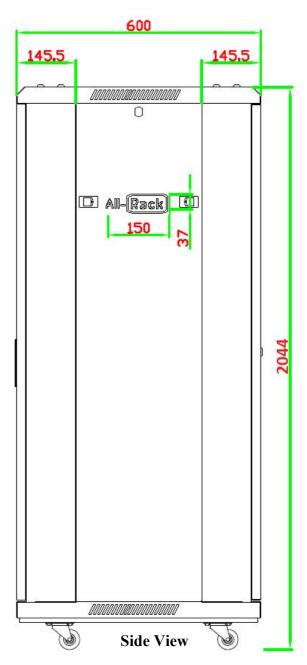
All cabinets are delivered PRE-BUILT as standard



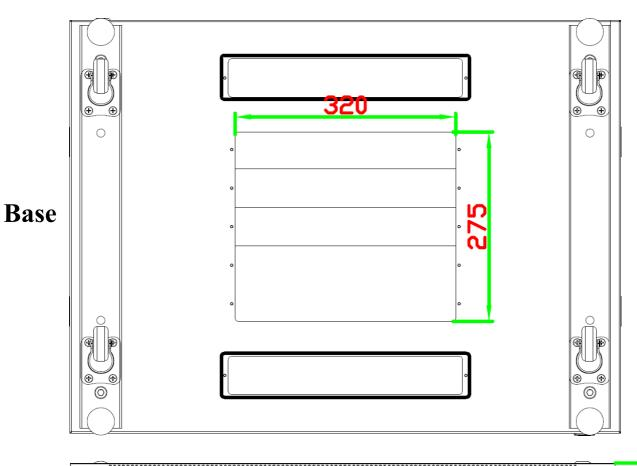


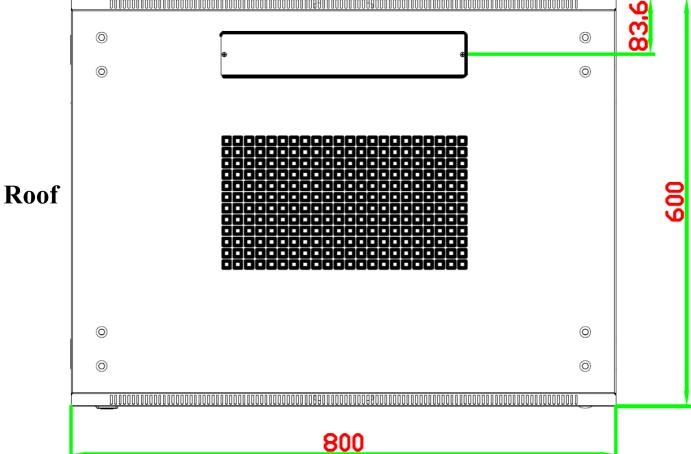














Technical Drawings

Rear View

